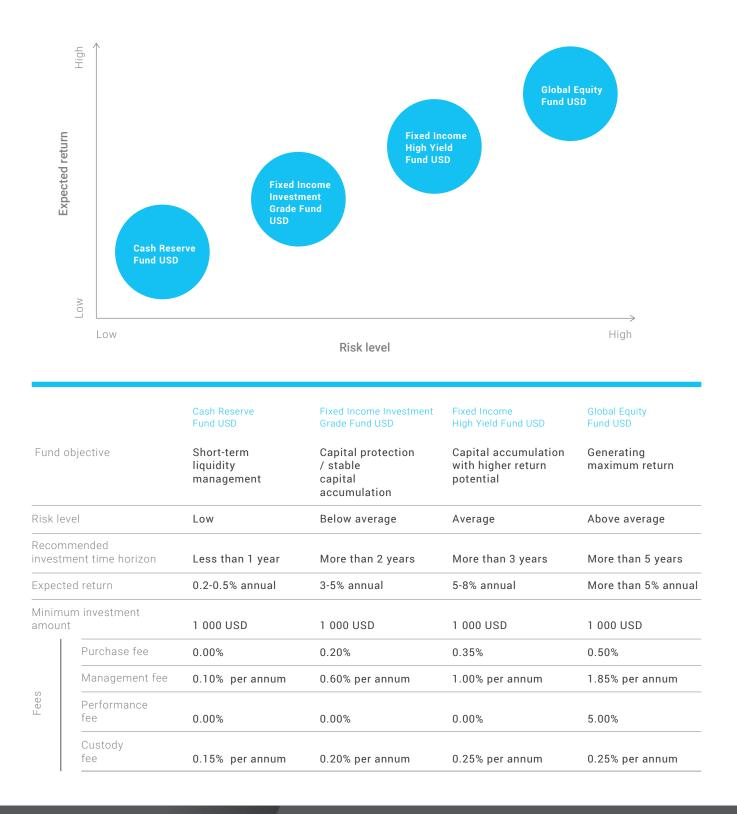


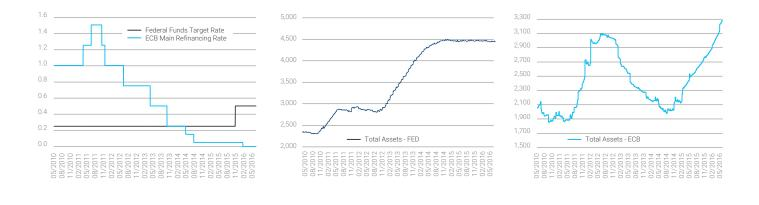
- Investment fund is a standardized product that is available to a broad range of Clients.
- The most simple, fast and convenient way to invest.
- Investment time horizon, risk and return characteristics are specific for each fund or a combination of funds.



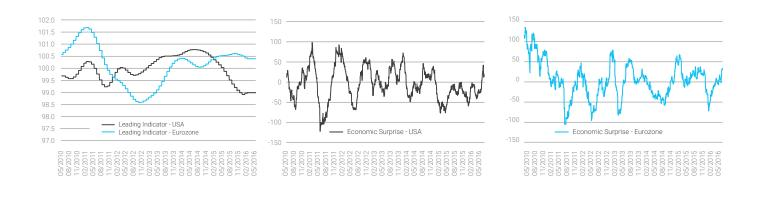


# FINANCIAL MARKET REVIEW

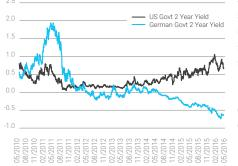
MONETARY POLICY



ECONOMY



## **GOVERNMENT BONDS**





EQUITY MARKETS



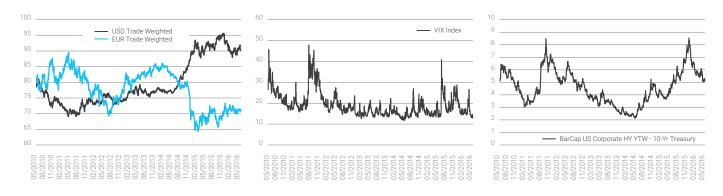


# **FINANCIAL MARKET REVIEW**

**CURRENCIES** 

VOLATILITY

**RISK PREMIUM** 



# COMMODITIES



# RIETUMU ASSET MANAGEMENT VIEW ON GLOBAL INVESTMENT MARKETS

Most asset classes showed growing trend in July. Investors enjoyed positive economic surprises in the USA and Europe throughout the month of July. Value of assets benefited from decisions of the major central banks not to cut significant monetary stimulus.

Major central banks took wait-and-see approach during the month. As a result, many assets gained as investors reassessed timing of monetary policy normalization. Despite strong labour market and signs of inflation reaching FED's target, the FOMC left interest rate unchanged citing growing uncertainty in the world due to the "Brexit". Mario Draghi, the head of ECB, took observer position and left key interest rate unchanged.

The Bank of England unexpectedly didn't cut key rate, however, it mentioned that actions would be taken on the next meeting in August. The Bank of Japan also left interest rate unchanged, but increased its quantitative program, unconventional way to provide monetary stimulus to the economy.

Currently, monetary policy is a key factor that influences financial markets. However, July may appear to be the month, when market's focus will start to shift towards fiscal policy. Prime Minister of Japan Shinzō Abe, whose party won Japanese House of Councillors election, revealed labour market reforms and infrastructure spending. Also new Prime Minister of Great Britain announced plans to switch fiscal austerity into infrastructure investments.

China that actively assists its economy with fixed investments showed better than expected economy growth in the second quarter of 2016. It's worth to mention that the growth was supported by massive increase in country's private sector indebtedness. The U.S. economy growth in the second quarter was better than in the previous quarter, but worse than expected. Inventory and business investments decline weighted on the economy's growth rate. However, the decline seems to be temporary, and improvements are expected in the next quarter. Consumer spending, the backbone of U.S. economy, continued to show formidable growth.

There was a correction in commodities in July. Refineries margins and oil prices were pressured by significant buildup of oil products stock during the time of peak demand. Nevertheless, last data showed signs that oil products stock would erode in the coming months. Prices for zinc and nickel showed positive dynamic as these metals are expected to be in deficit.

Traditionally, corporate America starts to provide information about financial performance at the end of July. Earnings of already reported companies positively surprised investors. Overall, we continue closely monitor results of companies and track attractive investment opportunities.



# CASH RESERVE FUND - USD Fund Fact Sheet 08 / 08 / 2016


## **BASIC INFO**

ISIN	LV0000400877
Bloomberg ticker	RAMCRUF LR
Inception date	01.09.2014
Place of domicile	Latvia
Status	Open-end
Currency	USD (US dollar)
Price calculation	Daily
Custodian bank	Rietumu Bank
Auditor	KPMG Baltics
Financial year	31 December

## INVESTMENT OBJECTIVE

The subfund offers an opportunity to receive a stable income by retaining relatively fast access to the invested funds. Target assets include short-/mid-term debt securities, deposits and other money market instruments with a low/moderate risk level. Target return is comparable with that of short-term debt securities and money market instruments.

# SYNTHETIC RISK REWARD INDICATOR (SRRI)



## FEES

Front Load	0.0%
End Load	0.0%
Management Fee	0.1% (p.a.)
Custody Fee	0.15% (p.a.)

# INVESTMENT STYLE (GEO-FOCUS AND MATURITY)

	Short	Mid	Long
Developed			
Global			
Emerging			

# **KEY FIGURES**

Last price (NAV)	1,007.53
Fund assets (Mio)	5.09
Maturity (w.a.)	0.41
Duration (w.a.)	0.40
YTM (w.a., gross)	0.9%
Coupon (w.a.)	2.1%
Holdings / Issuers	18 / 18

# **GEOGRAPHICAL EXPOSURE**

UNITED STATES	44.1%
SNAT	8.0%
FRANCE	4.0%
MEXICO	4.0%
SOUTH KOREA	4.0%
GERMANY	4.0%
OTHER	0.0%

## PERFORMANCE TO DATE

1 Month	0.04%
3 Month	0.14%
6 Month	0.30%
1 Year	0.54%
YTD	0.37%
Since inception	0.75%

# INDUSTRY SECTOR EXPOSURE

Consumer, Non-cyclical	16.2%
Communications	15.9%
Financial	12.0%
Consumer, Cyclical	11.9%
Government	8.0%
Utilities	4.0%

Bonds	68.0%
Deposits	15.9%
Cash	16.2%



## MATURITY STRUCTURE



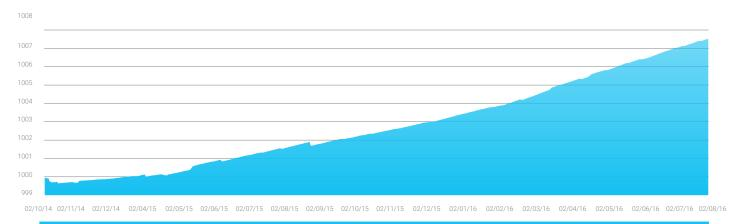
## CREDIT QUALITY STRUCTURE

AAA	4.0%
AA+	4.0%
AA	_
AA-	_
A+	11.9%
A	4.1%
A-	23.9%
BBB+	11.9%
BBB	8.2%

### **TOP 10 HOLDINGS**

Name	Country	Industry	Rating	YTM	Maturity	Weight
MCKESSON CORP	UNITED STATES	Consumer, Non-cyclical	BBB	1.05%	01.03.2017	4.1%
ELI LILLY	UNITED STATES	Consumer, Non-cyclical	А	0.69%	15.03.2017	4.1%
MORGAN STANLEY	UNITED STATES	Financial	A-	1.16%	22.03.2017	4.1%
WESTERN UNION CO/THE	UNITED STATES	Consumer, Non-cyclical	BBB	1.38%	01.10.2016	4.0%
EUROPEAN INVESTMENT BANK	SNAT	Government	AAA	0.68%	15.03.2017	4.0%
FRANCE TELECOM	FRANCE	Communications	BBB+	1.01%	14.09.2016	4.0%
AT&T INC	UNITED STATES	Communications	BBB+	0.83%	15.02.2017	4.0%
COUNCIL OF EUROPE	SNAT	Government	AA+	0.69%	22.02.2017	4.0%
AMERICA MOVIL SA	MEXICO	Communications	A-	1.20%	08.09.2016	4.0%
JPMORGAN CHASE & CO	JUNITED STATES	Financial	A-	0.80%	15.02.2017	4.0%
					Total	40.2%

# PRICE DYNAMICS (NAV) 02.10.2014 - 08.08.2016



## DISCLAIMER

This overview (including any attachment (-s)) does not constitute a request, offer, recommendation or invitation of any kind to buy, sell or redeem any financial instruments or to conclude and/or to perform other transactions of any kind.

The authors of the information presented in this overview, as well as JSC "Rietumu Asset Management" IMF, registered in the Commercial Register of Republic of Latvia on January 29, 2014, registration number 40103753360, legal address: 7 Vesetas Street, Riga, LV-1013, Latvia, hereinafter referred to as "RAM", both together and individually, are not liable for possible use of the information presented in this overview, including any direct or indirect damages (including lost profits), as well as any penalties. Evaluations, opinions and forecasts presented in this overview are based solely on the RAM's specialists' conclusions regarding financial instruments and issuers considered in this overview. While the information contained in this overview is obtained from sources believed to be reliable, the RAM does not guarantee its accuracy and completeness. Any of your investment decision should be fully based on your assessment of your personal financial circumstances and investment objectives. The RAM draws your attention to the fact that transactions in the securities and financial instruments market involve risk and require appropriate knowledge and experience.



# INVESTMENT GRADE USD Fund Fact Sheet 08 / 08 / 2016

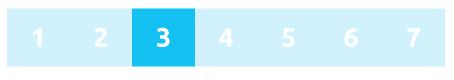
## **BASIC INFO**

ISIN	LV0000400901
Bloomberg ticker	RAMIGUF LR
Inception date	12.09.2014
Place of domicile	Latvia
Status	Open-end
Currency	USD (US dollar)
Price calculation	Daily
Custodian bank	Rietumu Bank
Auditor	KPMG Baltics
Financial year	31 December

### INVESTMENT OBJECTIVE

The Subfund has been created for the purpose of receiving a relatively stable income in the mid- long-term perspective. The Subfund provides an opportunity of achieving a relatively stable income on the target time horizon for its investors, by investing in high quality debt securities of the investment level.

# SYNTHETIC RISK REWARD INDICATOR (SRRI)



## FEES

Front Load	0.20%
End Load	0.0%
Management Fee	0.6% (p.a.)
Custody Fee	0.2% (p.a.)

# INVESTMENT STYLE (GEO-FOCUS AND MATURITY)

	Short	Mid	Long
Developed			
Global			
Emerging			

# **KEY FIGURES**

Last price (NAV)	1,028.27
Fund assets (Mio)	13.90
Maturity (w.a.)	4.81
Duration (w.a.)	4.02
YTM (w.a., gross)	2.8%
Coupon (w.a.)	4.4%
Holdings/ Issuers	52 / 52

## **GEOGRAPHICAL EXPOSURE**

UNITED STATES	43.3%
AUSTRALIA	3.9%
SWEDEN	3.4%
BRAZIL	3.1%
RUSSIA	2.5%
OTHER	12.4%

# PERFORMANCE TO DATE

1 Month	0.13%
3 Month	1.48%
6 Month	4.83%
1 Year	3.62%
YTD	4.66%
Since inception	2.83%

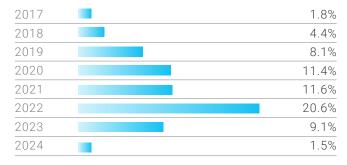
## INDUSTRY SECTOR EXPOSURE

Financial	15.2%
Consumer, Non-cyclical	8.8%
Basic Materials	8.7%
Technology	8.1%
Industrial	7.4%
Consumer, Cyclical	6.6%
Energy	6.1%
Communications	6.0%
Utilities	1.6%

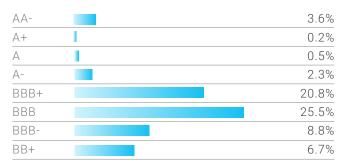
Bonds	68.5%
Cash	31.5%
Other	0.0%



## MATURITY STRUCTURE



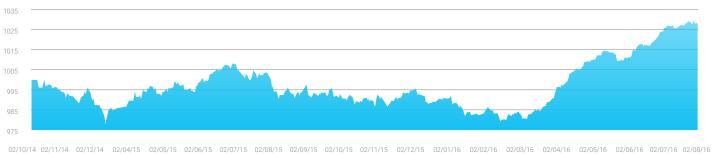
## CREDIT QUALITY STRUCTURE



## **TOP 10 HOLDINGS**

Name	Country	Industry	Rating	YTM	Maturity	Weight
NETAPP INC	UNITED STATES	Technology	BBB+	2.8%	15.06.2021	2.6%
CORN PRODUCTS	UNITED STATES	Consumer, Non-cyclical	BBB	2.2%	01.11.2020	2.4%
WALGREENS BOOTS	UNITED STATES	Consumer, Cyclical	BBB	2.2%	18.11.2021	2.3%
MORGAN STANLEY	UNITED STATES	Financial	BBB+	3.3%	22.05.2023	2.3%
FLOWSERVE CORP	UNITED STATES	Industrial	BBB	3.0%	15.09.2022	2.2%
CAINC	UNITED STATES	Technology	BBB	2.3%	01.12.2019	2.0%
GAP INC/THE	UNITED STATES	Consumer, Cyclical	BB+	4.3%	12.04.2021	2.0%
AMPHENOL CORP	UNITED STATES	Industrial	BBB+	2.7%	01.02.2022	1.9%
BANK OF AMERICA CORP	UNITED STATES	Financial	BBB+	1.5%	22.03.2018	1.8%
WELLS FARGO BANK NA	UNITED STATES	Financial	AA-	1.2%	22.01.2018	1.8%
					Total	21.3%

PRICE DYNAMICS (NAV) 02.10.2014 - 08.08.2016



## DISCLAIMER

This overview (including any attachment (-s)) does not constitute a request, offer, recommendation or invitation of any kind to buy, sell or redeem any financial instruments or to conclude and/or to perform other transactions of any kind.

The authors of the information presented in this overview, as well as JSC "Rietumu Asset Management" IMF, registered in the Commercial Register of Republic of Latvia on January 29, 2014, registration number 40103753360, legal address: 7 Vesetas Street, Riga, LV-1013, Latvia, hereinafter referred to as "RAM", both together and individually, are not liable for possible use of the information presented in this overview, including any direct or indirect damages (including lost profits), as well as any penalties. Evaluations, opinions and forecasts presented in this overview are based solely on the RAM's specialists' conclusions regarding financial instruments and issuers considered in this overview. While the information contained in this overview is obtained from sources believed to be reliable, the RAM does not guarantee its accuracy and completeness. Any of your investment decision should be fully based on your assessment of your personal financial instruments market involve risk and require appropriate knowledge and experience.



# HIGH YIELD USD Fund Fact Sheet 08 / 08 / 2016

# **BASIC INFO**

ISIN	LV0000400893
Bloomberg ticker	RAMIHUF LR
Inception date	12.09.2014
Place of domicile	Latvia
Status	Open-end
Currency	USD (US dollar)
Price calculation	Daily
Custodian bank	Rietumu Bank
Auditor	KPMG Baltics
Financial year	31 December

## INVESTMENT OBJECTIVE

The Subfund provides an opportunity for the Investor to achieve high increase in the value of invested assets over the long term. The Subfund assets are invested primarily in speculative debt securities with non-investment grade credit rating. The investment horizon of the potential Investor is from mid-term to long-term, more than three years, and the risk tolerance is high.

# SYNTHETIC RISK REWARD INDICATOR (SRRI)



# INVESTMENT STYLE (GEO-FOCUS AND MATURITY)

Front Load	0.35%
End Load	0.0%
Management Fee	1% (p.a.)
Custody Fee	0.25% (p.a.)

	Short	Mid	Long
Developed			
Global			
Emerging			

# **KEY FIGURES**

FEES

Last price (NAV)	1,003.96
Fund assets (Mio)	7.71
Maturity (w.a.)	4.13
Duration (w.a.)	2.55
YTM (w.a., gross)	7.0%
Coupon (w.a.)	6.7%
Holdings / Issuers	37 / 35

# GEOGRAPHICAL EXPOSURE

UNITED STATES	31.2%
BRAZIL	11.5%
INDONESIA	5.6%
RUSSIA	2.8%
MEXICO	2.8%
KAZAKHSTAN	2.8%
CANADA	2.5%
CHILE	2.1%
OTHER	2.9%

# PERFORMANCE TO DATE

1 Month	1.33%
3 Month	4.42%
6 Month	14.41%
1 Year	3.80%
YTD	10.65%
Since inception	0.40%

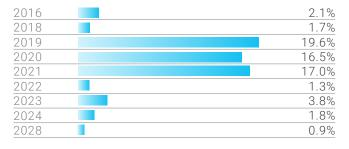
## INDUSTRY SECTOR EXPOSURE

Consumer, Cyclical	11.7%
Consumer, Non-cyclical	11.0%
Energy	8.6%
Basic Materials	7.8%
Industrial	6.8%
Communications	6.1%
Utilities	5.6%
Technology	5.1%
Government	1.4%

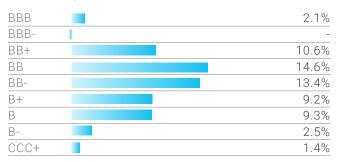
Bonds	64.2%
Cash	35.8%
Other	0.0%



# MATURITY STRUCTURE



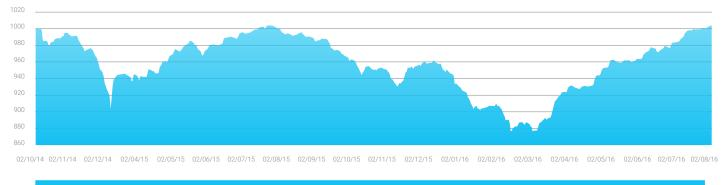
### **CREDIT QUALITY STRUCTURE**



## **TOP 10 HOLDINGS**

Name	Country	Industry	Rating	YTM	Maturity	Weight
NOVATEK OAO	RUSSIA	Energy	BB+	4.3%	03.02.2021	2.8%
GOLDEN LEGACY PT	INDONESIA	Consumer, Cyclical	B+	5.9%	24.04.2019	2.8%
JBS INVESTMENTS	BRAZIL	Consumer, Non-cyclical	BB+	5.7%	28.10.2020	2.8%
OFFICE DEPOT MEX	MEXICO	Consumer, Cyclical	BB	5.1%	20.09.2020	2.8%
KAZAKHSTAN TEMIR ZHOLY	KAZAKHSTAN	Industrial	BB+	4.9%	06.10.2020	2.8%
ALAM SYNERGY	INDONESIA	Industrial	В	6.4%	29.01.2019	2.7%
MARFRIG HLDG EUR	BRAZIL	Consumer, Non-cyclical	В	6.0%	24.06.2019	2.7%
SANEAMENTO BASIC	BRAZIL	Utilities	BB	5.3%	16.12.2020	2.7%
AMKOR TECH INC	UNITED STATES	Technology	B+	5.7%	01.06.2021	2.7%
FIRST QUANTUM MINERALS L	CANADA	Basic Materials	B-	9.3%	15.10.2019	2.5%
					Total	27.3%

## PRICE DYNAMICS (NAV) 02.10.2014 - 08.08.2016



#### DISCLAIMER

This overview (including any attachment (-s)) does not constitute a request, offer, recommendation or invitation of any kind to buy, sell or redeem any financial instruments or to conclude and/or to perform other transactions of any kind.

The authors of the information presented in this overview, as well as JSC "Rietumu Asset Management" IMF, registered in the Commercial Register of Republic of Latvia on January 29, 2014, registration number 40103753360, legal address: 7 Vesetas Street, Riga, LV-1013, Latvia, hereinafter referred to as "RAM", both together and individually, are not liable for possible use of the information presented in this overview, including any direct or indirect damages (including lost profits), as well as any penalties. Evaluations, opinions and forecasts presented in this overview are based solely on the RAM's specialists' conclusions regarding financial instruments and issuers considered in this overview. While the information contained in this overview is obtained from sources believed to be reliable, the RAM does not guarantee its accuracy and completeness. Any of your investment decision should be fully based on your assessment of your personal financial instruments market involve risk and require appropriate knowledge and experience.



# GLOBAL EQUITY USD Fund Fact Sheet 08 / 08 / 2016


## **BASIC INFO**

ISIN	LV0000400885
Bloomberg ticker	RAMGEUF LR
Inception date	12.09.2014
Place of domicile	Latvia
Status	Open-end
Currency	USD (US dollar)
Price calculation	Daily
Custodian bank	Rietumu Bank
Auditor	KPMG Baltics
Financial year	31 December

## INVESTMENT OBJECTIVE

The Subfund provides an opportunity for the Investor to achieve high increase in the value of invested assets over the long term. The Subfund assets are invested primarily in a broadly diversified portfolio of global equities. The investment horizon of the potential Investor is long-term, more than five years, and the risk tolerance is high.

# SYNTHETIC RISK REWARD INDICATOR (SRRI)



Blend

Growth

# INVESTMENT STYLE (GEO-FOCUS AND MATURITY)

Value

0	
Front Load	0.50%
End Load	0.0%
Management Fee	1.85% (p.a.)
Performance fee*	5%
Custody Fee	0.25% (p.a.)

\* Benchmark - 5Y USD Deposit Rate in Rietumu Bank

# **KEY FIGURES**

FEES

Last price (NAV)	872.86
Fund assets (Mio)	0.64
P/E (avg)	11.48
P/B (avg)	2.53
Dividend Yield (avg)	3.2%
Beta	1.28
Holdings	35

# Emerging

# GEOGRAPHICAL EXPOSURE

Developed Global

UNITED STATES	29.1%
RUSSIA	5.9%
BRITAIN	3.4%
SWEDEN	2.8%
CHINA	2.6%
NORWAY	2.6%
FRANCE	2.5%
CANADA	2.2%
OTHER	1.6%

## PERFORMANCE TO DATE

1 Month	1.93%
3 Month	4.06%
6 Month	10.90%
1 Year	-1.53%
YTD	4.64%
Since inception	-12.71%

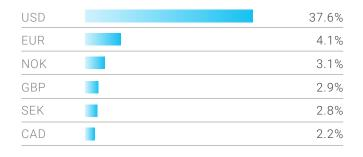
# INDUSTRY SECTOR EXPOSURE

Consumer Discretionary	12.7%
Energy	12.5%
Health Care	5.9%
Financials	4.9%
Materials	4.5%
Telecommunication Services	3.8%
Information Technology	3.6%
Industrials	3.0%
Consumer Staples	1.8%

Stocks	52.7%
Cash	47.3%
Other	0.0%



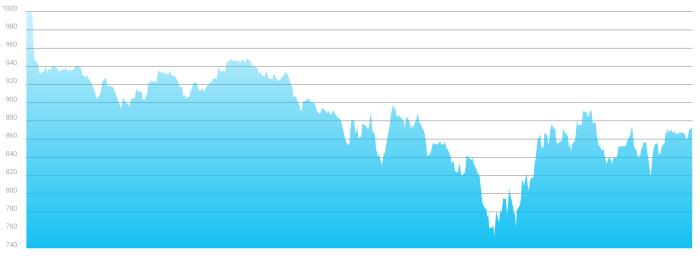
## CURRENCY EXPOSURE



## **TOP 10 HOLDINGS**

MCKESSON CORP	3.5%
STATOIL ASA	2.6%
WESTERN UNION CO	2.4%
GILEAD SCIENCES INC	2.4%
CHINA TELECOM CORP LTD-H	2.3%
JPMORGAN CHASE & CO	2.3%
MICHELIN (CGDE)	2.2%
FIFTH THIRD BANCORP	2.0%
SURGUTNEFTEGAS-SP ADR	2.0%
MACY'S INC	1.9%
Total	23.5%

# PRICE DYNAMICS (NAV) 02.10.2014 - 08.08.2016



02/10/14 02/11/14 02/12/14 02/02/16 02/03/15 02/05/15 02/06/15 02/07/15 02/08/15 02/09/15 02/11/15 02/11/15 02/12/15 02/01/16 02/02/16 02/03/16 02/05/16 02/05/16 02/06/16 02/07/16 02/0

#### DISCLAIMER

This overview (including any attachment (-s)) does not constitute a request, offer, recommendation or invitation of any kind to buy, sell or redeem any financial instruments or to conclude and/or to perform other transactions of any kind.

The authors of the information presented in this overview, as well as JSC "Rietumu Asset Management" IMF, registered in the Commercial Register of Republic of Latvia on January 29, 2014, registration number 40103753360, legal address: 7 Vesetas Street, Riga, LV-1013, Latvia, hereinafter referred to as "RAM", both together and individually, are not liable for possible use of the information presented in this overview, including any direct or indirect damages (including lost profits), as well as any penalties. Evaluations, opinions and forecasts presented in this overview are based solely on the RAM's specialists' conclusions regarding financial instruments and issuers considered in this overview. While the information contained in this overview is obtained from sources believed to be reliable, the RAM does not guarantee its accuracy and completeness. Any of your investment decision should be fully based on your assessment of your personal financial circumstances and investment objectives. The RAM draws your attention to the fact that transactions in the securities and financial instruments market involve risk and require appropriate knowledge and experience.